MINUTES OF THE LAKE NOSBONSING OPP DETACHMENT BOARD MEETING

Township of Bonfield – Township of Chisholm – Municipality of East Ferris

Tuesday, October 29th, 2024, at 5:00 p.m. East Ferris Municipal Office, 25 Taillefer Road, Corbeil

PRESENT: Narry Paquette, Township of Bonfield Council Representative

Marc Vaillancourt, Township of Bonfield Community Representative

Gail Degagne, Township of Chisholm Council Representative

Kathleen Jodouin, Township of Chisholm Community Representative Pauline Rochefort, Municipality of East Ferris Council Representative Kirk Kelusky, Municipality of East Ferris Community Representative

Kari Hanselman, Municipality of East Ferris Clerk

OTHERS: Staff Sergeant Andrew Kreamer, OPP

1. Call to Order

The meeting was called to order at 5:03 p.m.

2. Adoption of Agenda

Motion No. 2024-03

Moved by Gail Degagne

Seconded by Kirk Kelusky

THAT the draft agenda presented to the Board and dated October 29th, 2024 be adopted as circulated.

CARRIED

3. Acceptance of Minutes of the Previous Meeting – April 18th, 2024

Motion No. 2024-04

Moved by Kathleen Jodouin

Seconded by Kirk Kelusky

THAT the Minutes of the OPP Detachment Board meeting held April 18th, 2024 be adopted as circulated.

CARRIED

4. Business Arising from the Minutes

None for this session.

5. Delegations - None for this session

6. Correspondence and Information Items:

a) Affirmations (O. Reg 416/23)

Board members completed their affirmations.

b) Election of Chair and Vice-Chair (S. 36 - done at first meeting each year)

Motion No. 2024-05 Moved by Kathleen Jodouin

Seconded by Kirk Kelusky

WHEREAS Section 36(1) of the Community Safety and Policing Act states that members of a police service board shall elect a chair at the board's first meeting in each year;

AND WHEREAS Section 36(2) states that members of a police service board may also elect a vice-chair at the first meeting in each year, and the vice-chair shall act as the chair if the chair is absent or if the chair's position is vacant;

BE IT HEREBY RESOLVED THAT Narry Paquette be appointed Chair and Gail Degagne be appointed Vice-Chair of the North Bay OPP Detachment Board – Board 2 for the remainder of 2024.

CARRIED

c) Appoint Secretary-Treasurer

Motion No. 2024-06
Moved by Marc Vaillancourt

Seconded by Kirk Kelusky

WHEREAS, the North Bay OPP Detachment Board – Board 2 recognizes the need to appoint a Secretary-Treasurer;

AND WHEREAS the Secretary-Treasurer will be responsible for all actions and financial undertakings of the OPP Detachment Board unless delegated otherwise by the OPP Detachment Board in accordance with Section 42 of the CSPA to clearly define its objectives, authority, and responsibilities;

BE IT HEREBY RESOLVED THAT the Clerk, or their designate, for the Municipality of East Ferris be appointed Secretary-Treasurer for the Board for the remaining 2022-2026 term of Council.

CARRIED

d) Code of Conduct (O.Reg 408/23)

Motion No. 2024-07 Moved by Gail Degagne

Seconded by Marc Vaillancourt

WHEREAS Section 35(6) of the Community Safety and Policing Act states that every member of a police service board shall comply with the prescribed code of conduct;

AND WHEREAS O. Reg. 408/23: Code of Conduct for Police Services Board Members has been provided to all Board members;

BE IT HEREBY RESOLVED THAT the North Bay OPP Detachment Board – Board 2 adopts O. Reg. 408/23, to guide the behaviour and interactions of all Board members.

CARRIED

e) Terms of Reference

The Board reviewed the draft Terms of Reference. Updates will be made and brought forward to the next meeting.

f) Name of the Board (O.Reg 135/24)

Motion No. 2024-08 Moved by Kirk Kelusky

Seconded by Gail Degagne

WHEREAS as outlined in Ontario Regulation 135/24, the North Bay OPP Detachment Board – Board 2 is an OPP Detachment Board in the Township of Bonfield, Township of Chisholm and the Municipality of East Ferris geographical area serviced by the Northeast Region Ontario Provincial Police Detachment;

BE IT HEREBY RESOLVED that until such time as the CSPA or O. Reg 135/24 is amended to reflect the name of our Detachment Board in the corresponding table within O. Reg 135/24, this Board will be operating as the Lake Nosbonsing OPP Detachment Board.

CARRIED

g) Abuse Policy (required for insurance)

The Board reviewed the Policy. Updates will be made and brought forward to the next meeting.

7. Correspondence and Information Items:

a) OPP Quarterly Report

Staff Seargent Kreamer reviewed the Quarterly Repot with the Board. The report does not yet reflect the statistics of each municipality separately. Staff Seargent Kreamer also shared some campaigns the OPP currently have such as the Community-Directed Enforcement Unit and the Safe Streets Campaign.

Motion No. 2024-09
Moved by Pauline Rochefort

Seconded by Marc Vaillancourt

THAT the Lake Nosbonsing OPP Detachment Board supports the Safe Streets Campaign of the Ontario Provincial Police;

AND THAT this initiative be brought forward to the respective Council's to determine how best to disseminate the information to the community.

CARRIED

- b) Zone 1 A Meeting Minutes June 3rd, 2024
- c) OAPSB Joint Meeting with OACP Zone 1A Sudbury November 13 & 14, 2024

Marc Vaillancourt will be attending the meeting.

- d) OAPSB OPP Detachment Board Remuneration Survey Report
- 8. In-Camera (if required)

None for this session.

9. Other Business

The Board discussed the increase in the OPP Billing Statements this year.

10. Adjournment & Next Meeting

Motion No. 2024-10
Moved by Kathleen Jodouin

Seconded by Marc Vaillancourt

THAT we do now adjourn at 6:40 p.m. and meeting again on November 28th, 2024.

CARRIED







ONTARIO PROVINCIAL POLICE

REPORT TO THE

THE TOWNSHIPS OF EAST FERRIS, BONFIELD AND CHISHOLM

POLICE SERVICES BOARD



October 29th, 2024

OPP Detachment Board Report Collision Reporting System January - December 2024

		January -	December				January - December
Year	2	022	20	023	20	024	Year 2022 2023 2024
CollisionType	Incidents	% Change	Incidents	% Change	Incidents	% Change	Teal Cold Cold
Fatal Injury	0		1		0	-100.0%	
Non-Fatal Injury	16	60.0%	9	-43.8%	4	-55.6%	100
Property Damage Only	102	100.0%	51	-50.0%	32	-37.3%	
Total	118	93.4%	61	-48.3%	36	-41.0%	
		Υ	ΓD				50
Year	2	022	20	023	20)24	32
CollisionType	Incidents	% Change	Incidents	% Change	Incidents	% Change	10 94
Fatal Injury	0		1		0	-100.0%	0
Non-Fatal Injury	16	60.0%	9	-43.8%	4	-55.6%	Fatal Non Prope
Property Damage Only	102	100.0%	51	-50.0%	32	-37.3%	Injury Injury Dama
Total	118	93.4%	61	-48.3%	36	-41.0%	Only

Data source (Collision Reporting System) date: 21-Oct-2024

Detachment: 41 - NORTH BAY Location code(s): 4100 - NORTH BAY

Area(s): 4053 - Bonfield, 4057 - Chisholm, 4058 - East Ferris

Data source date:

21-Oct-2024

OPP Detachment Board Report Collision Reporting System January - December 2024

				Janu	ary - Decem	ber				
Туре	Mo	tor Vehicle		Moto	rized Snow Ve	hicle	Off-I	Road Vehicl	e	
Year	Alcohol/Drugs				s Incidents	% Change		Incidents	% Ch	ange
2022	0	0	<u> </u>	-	0 0		0	0		
2023	0	1	-	-	0 0		0	0		
2024	0	0	-100.0%		0 0		0			
					YTD					
Туре	Mo	tor Vehicle		Moto	ized Snow Ve	hicle		Road Vehicle	е	
Year	Alcohol/Drugs	Incidents	% Change	e Alcohol/Drug	s Incidents	% Change	Alcohol/Drugs	Incidents	% Ch	ange
2022	0	0	-	•	0 0		0	0		
2023	0	1	-		0 0		0	0		
2024	0	0	-100.0%	,	0 0		0	0		
atal	ities in Deta	chment	Area - P							
	7				ary - Decem					
Туре		tor Vehicle			ized Snow Ve			Road Vehicl		
Year	Persons Killed	% (Change	Persons Kille	d % C	Change	Persons Killed	% C	hange	
2022	0				0		0			
2023	1				0		0			
2024	0	1	-100.0%		0		0			
					YTD					
Туре		tor Vehicle			rized Snow Ve			Road Vehicl		
Year	Persons Killed	% C	Change	Persons Kille	d % C	Change	Persons Killed	% (Change	
2022	0									
LULL	0				0		0			
2023	1				0		0			
2023 2024							0			
2023 2024	1		-100.0%		0		0			
2023 2024	1 0 ary Causal F		 -100.0% • Fatal M		0		0			
2023 2024	1 0 ary Causal F	actors ir	-100.0% 1 Fatal M December		0		0		23	
2023 2024 Prima	ary Causal F	actors ir	-100.0% 1 Fatal M December	otor Vehicl	e Collision		O O YTD		23 0	2024
2023 2024 Prima Speed	ary Causal F	actors ir	-100.0% 1 Fatal M December 022 2	otor Vehicl	e Collision	 ns	9 0 0 0 0 0 0 0 0 0 0 0 0 0 0 0 0 0 0 0	2 20		2024
2023 2024 Prima Speed Speed Distract	ary Causal F	actors ir	-100.0% 1 Fatal M December 122 2 0 0	023 2024 0 0 0	e Collision Spec Spec Spec Distri	and the second s	YTD 202	2 200	0	
2023 2024 Prima Speed Speed Distraction	ary Causal For Joing % Change cted cted % Change	actors ir	-100.0% 1 Fatal M December 122 2 0 0	0 23 2024 0 0 0	e Collision Spec Spec Spec Distriction	eding eding % Characted % Char	YTD 202	2 20:	0 0	2024
2023 2024 Prima Speed Speed Distract Alcohol	ing Change cted Cted % Change	actors ir anuary - E	-100.0% 1 Fatal M December 122 2 0 0 0	023 2024 0 0 0	0 0 0 0 0 0 0 0 0 0	eding eding % Characted racted % Characted holDrugs	YTD 202	2 20:	0 0 0	2024
2023 2024 Prima Speed Speed Distract Distract Alcoholo	ary Causal For Juliang Change Cted Cted % Change Cted % Change Cted % Change Col/Drugs Sol/Drugs % Change So	actors ir anuary - E	-100.0% 1 Fatal M December 1022	023 2024 0 0 0	0 0 0 0 0 0 0 0 0 0	eding % Characted acted % Characted holDrugs % 6	YTD 202	2 20:	0 0 0	2024
2023 2024 Prima Speed Speed Distract Distract Alcohol Wildlif	ary Causal For July 1 1 1 1 1 1 1 1 1 1 1 1 1 1 1 1 1 1 1	actors ir anuary - E	-100.0% 1 Fatal M December 1022	023 2024 0 0 0 0	0	eding eding % Char racted % Char racted % Char holDrugs holDrugs % 6	YTD 202 nge singe Change	2 200 0 0 0 0	0 0 0 	2024
2023 2024 Prima Speed Speed Distract Distract Alcoholo Wildliff Wildliff	ary Causal For July 1 1 1 1 1 1 1 1 1 1 1 1 1 1 1 1 1 1 1	actors ir anuary - E	-100.0% 1 Fatal M December 1022	023 2024 0 0 0 0 0 0 0	0	eding eding % Char racted % Char holDrugs holDrugs % (life life % Chang	YTD 202 nge singe Change	2 200	0 0 0 	2024
2023 2024 Prima Speed Speed Distract Alcoho Alcoho Wildlif Wildlif NoSea	ary Causal For July 1 1 1 1 1 1 1 1 1 1 1 1 1 1 1 1 1 1 1	actors ir anuary - E	-100.0% 1 Fatal M December 1022	023 2024 0 0 0 0 0	0	eding eding % Char racted % Char racted % Char holDrugs holDrugs % 6	YTD 202 nge singe Change e	2 200 0 0 0 0	0 0 0 	2024
2023 2024 Prima Speed Speed Distract Alcoho Alcoho Wildlif Wildlif NoSea	ary Causal For July 1 1 1 1 1 1 1 1 1 1 1 1 1 1 1 1 1 1 1	actors ir anuary - E		023 2024 0 0 0 0 0 0 0 0	0	eding eding % Char racted % Char holDrugs holDrugs % 6 life life % Chang eatbeltYTD yeatbeltYTD Yeatbe	YTD 202 nge singe Change e	2 200 0 0 0 0	0 0 0 0	2024
2023 2024 Prima Speed Speed Distract Alcoho Alcoho Wildlif Wildlif NoSea	ary Causal For July 1 1 1 1 1 1 1 1 1 1 1 1 1 1 1 1 1 1 1	actors ir anuary - E		023 2024 0 0 0 0 0 0 0 0	0	eding eding % Char racted % Char holDrugs holDrugs % 6 life life % Chang eatbeltYTD yeatbeltYTD Yeatbe	YTD 202 nge singe Change e	2 200	0 0 0 0	2024
2023 2024 Primi Speed Speed Distrar Alcoho Alcoho Wildlif Wildlif NoSea	ary Causal For July 1 1 1 1 1 1 1 1 1 1 1 1 1 1 1 1 1 1 1	actors ir anuary - E		023 2024 0 0 0 0 0 0 0 0	0	eding eding % Char racted % Char holDrugs holDrugs % 6 life life % Chang eatbeltYTD yeatbeltYTD Yeatbe	YTD 202 nge singe Change e	2 200	0 0 0 0	2024
2023 2024 Prima Speed Speed Distrar Alcoho Alcoho Wildliff Wildliff NoSea	ary Causal For July 1 1 1 1 1 1 1 1 1 1 1 1 1 1 1 1 1 1 1	actors ir anuary - E		023 2024 0 0 0 0 0 0 0 0	0	eding eding % Char racted % Char holDrugs holDrugs % 6 life life % Chang eatbeltYTD yeatbeltYTD Yeatbe	YTD 202 nge singe Change e	2 200	0 0 0 0	2024 00 00 00
2023 2024 Prima Speed Distraction Distraction Wildlift Wildlift NoSea	ary Causal For July 1 1 1 1 1 1 1 1 1 1 1 1 1 1 1 1 1 1 1	actors ir anuary - E		023 2024 0 0 0 0 0 0 0 0	0	eding eding % Char racted % Char holDrugs holDrugs % 6 life life % Chang eatbeltYTD yeatbeltYTD Yeatbe	YTD 202 nge singe Change e	2 200	0 0 0 0 0 0	2024 0 0 0 0 0 0 0 0 0 0 0 0 0 0 0 0
2023 2024 Prima Speed Distraction Distraction Wildlift Wildlift NoSea	ary Causal For July 1 1 1 1 1 1 1 1 1 1 1 1 1 1 1 1 1 1 1	actors ir anuary - E		023 2024 0 0 0 0 0 0 0 0	0	eding eding % Char racted % Char holDrugs holDrugs % 6 life life % Chang eatbeltYTD yeatbeltYTD Yeatbe	YTD 202 nge singe Change e	2 200	0 0	2024 00 00 00 00 00 00 01 04 05 06 07 07 08 08 09 -
2023 2024 Prima Speed Distraction Distraction Wildlift Wildlift NoSea	ary Causal For July 1 1 1 1 1 1 1 1 1 1 1 1 1 1 1 1 1 1 1	actors ir anuary - E		023 2024 0 0 0 0 0 0 0 0	0	eding eding % Char racted % Char holDrugs holDrugs % 6 life life % Chang eatbeltYTD yeatbeltYTD Yeatbe	YTD 202 nge singe Change e	2 200	0 0 0 0 0 0	2024 00 00 00 00 00 00 01 04 05 06 07 07 08 08 09 -
2023 2024 Prima Speed Speed Distra Distra Alcohc Wildliff NoSea NoSea	ary Causal For July 1 1 1 1 1 1 1 1 1 1 1 1 1 1 1 1 1 1 1	actors ir anuary - E		0000 Vehicle 023 2024 0 0 0 0 0 Januar	0	eding eding % Char racted % Char holDrugs holDrugs % 6 life life % Chang eatbeltYTD yeatbeltYTD Yeatbe	YTD 202 nge singe Change e	2 200 0 0 0 0 0 0 0 0 0	0 0 0 0 0 Spece Spece Alco Wild	2024 (Compared to the compared to the compare

Data source (Collision Reporting System) date:

21-Oct-2024

Detachment: 4I - NORTH BAY Location code(s): 4100 - NORTH BAY

Area(s): 4053 - Bonfield, 4057 - Chisholm, 4058 - East Ferris Data source date: 21-Oct-2024

			January	- December		
Voor	1 2	022		C A STATE OF THE S		24
Year ChargeCategory1	Offence Cou			023 nt % Change	20 e Offence Coun	
CC Non-Traffic	14	16.49	6 10	1 -28.9%	15	7 55.4%
CC Traffic		65.09		4 -27.3%		
Highway Traffic A	ct 5	59 555.69	6 9	2 55.9%		
Liquor Licence Ac		3 -	-	7 133.3%	14	100.0%
Total	23	7 57.0%	6 22	4 -5.5%	320	45.5%
			_	YTD		
Year		022)23	20	
ChargeCategory1	Offence Cour		35.00.00.00.00.00.00.00.00.00.00.00.00.00			3
CC Non-Traffic	14					
CC Traffic		65.09		4 -27.3%		
Highway Traffic A		555.69		2 55.9%		
Liquor Licence Act				7 133.3%		
Total	23	7 57.0%	6 22	4 -5.5%	326	45.5%
200 ···································	CC Non-Traff		2424 CC Traffic		ghway Traffic Act	3 Liqu
ree- Dalata	1.01					
гапіс кеіате	a Charges					
гаттіс кетате	a Charges		January	- December		
Year	202		2023	3	2024	
Year		2 % Change	5,000,000,000,000,000,000,000,000,000,0	3	2024 Offence Count	% Change
Year ChargeCategory2 Speeding	202 Offence Count 34		2023	3		
Year ChargeCategory2 ▼	202 Offence Count 34	% Change	2023 Offence Count	% Change	Offence Count	% Change
Year ChargeCategory2 Speeding Seatbelt_ORV Seatbelt_MV	2023 Offence Count 34 1	% Change 750.0% 	2023 Offence Count 32	% Change -5.9% 0.0% -50.0%	Offence Count 56	% Change 75.0%
Speeding Seatbelt_ORV Seatbelt_MV Other	2022 Offence Count 34 1 2 34	% Change 750.0% 325.0%	2023 Offence Count 32 1 1 87	% Change -5.9% 0.0% -50.0% 155.9%	Offence Count 56	% Change 75.0% 0.0%
Year ChargeCategory2 Speeding Seatbelt_ORV Seatbelt_MV Other Impaired	202: Offence Count 34 1 2 34 34 19	% Change 750.0% 325.0% 72.7%	2023 Offence Count 32 1 1 87 20	% Change -5.9% 0.0% -50.0% 155.9% 5.3%	Offence Count 56 1 6 112 18	% Change 75.0% 0.0% 500.0%
Year ChargeCategory2 Speeding Seatbelt_ORV Seatbelt_MV Other Impaired	2022 Offence Count 34 1 2 34	% Change 750.0% 325.0%	2023 Offence Count 32 1 1 87	% Change -5.9% 0.0% -50.0% 155.9%	Offence Count 56 1 6 112	% Change 75.0% 0.0% 500.0% 28.7%
Year ChargeCategory2 Speeding Seatbelt_ORV Seatbelt_MV Other Impaired Distracted	202: Offence Count 34 1 2 34 19	% Change 750.0% 325.0% 72.7% 	2023 Offence Count 32 1 1 87 20 0	% Change -5.9% 0.0% -50.0% 155.9% 5.3%	Offence Count 56 1 6 112 18 0	% Change 75.0% 0.0% 500.0% 28.7% -10.0%
Year ChargeCategory2 Speeding Seatbelt_ORV Seatbelt_MV Other Impaired Distracted Year	202: Offence Count 34 1 2 34 19 0	% Change 750.0% 325.0% 72.7% 	2023 Offence Count 32 1 1 87 20 0	% Change -5.9% 0.0% -50.0% 155.9% 5.3% 	Offence Count 56 1 6 112 18 0	% Change 75.0% 0.0% 500.0% 28.7% -10.0%
Year ChargeCategory2 Speeding Seatbelt_ORV Seatbelt_MV Other Impaired Distracted Year ChargeCategory2	202: Offence Count 34 1 2 34 19 0 Offence Count	% Change 750.0% 325.0% 72.7% 2 % Change	2023 Offence Count 32 1 1 87 20 0 Control of the count o	% Change -5.9% 0.0% -50.0% 155.9% 5.3%	Offence Count 56	% Change 75.0% 0.0% 500.0% 28.7% -10.0%
Year ChargeCategory2 Speeding Seatbelt_ORV Seatbelt_MV Other Impaired Distracted Year ChargeCategory2 Speeding	202: Offence Count 34 1 2 34 19 0 Coffence Count 34 34 34 34 34	% Change 750.0% 325.0% 72.7% % Change 750.0%	Offence Count 32 1 1 87 20 0 0 0 Control of the count 32 32 32 32	% Change -5.9% 0.0% -50.0% 155.9% 5.3% 	Offence Count 56 1 6 112 18 0 0 2024 Offence Count 56	% Change 75.0% 0.0% 500.0% 28.7% -10.0% % Change 75.0%
Year ChargeCategory2 Speeding Seatbelt_ORV Seatbelt_MV Other Impaired Distracted Year ChargeCategory2 Speeding Seatbelt_ORV	202: Offence Count 34 1 2 34 19 0 Coffence Count 34 11 202:	% Change 750.0% 325.0% 72.7% % Change 750.0%	Offence Count 32 1 1 87 20 0 0 0 Coffence Count 32 1 202: 1	% Change -5.9% 0.0% -50.0% 155.9% 5.3% (TD) % Change -5.9% 0.0%	Offence Count 56 1 6 112 18 0 2024 Offence Count 56 1	% Change 75.0% 0.0% 500.0% 28.7% -10.0% % Change 75.0% 0.0%
Year ChargeCategory2 Speeding Seatbelt_ORV Seatbelt_MV Other Impaired Distracted Year ChargeCategory2 Speeding Seatbelt_ORV Seatbelt_ORV Seatbelt_NV	202: Offence Count 34 1 2 34 19 0 Coffence Count 34 11 2	% Change 750.0% 325.0% 72.7% % Change 750.0%	2023 Offence Count 32 1 1 87 20 0 0 Offence Count 32 1	% Change -5.9% 0.0% -50.0% 155.9% 5.3% (TD) % Change -5.9% 0.0% -50.0%	Offence Count 56	% Change 75.0% 0.0% 500.0% 28.7% -10.0% % Change 75.0% 0.0% 500.0%
Year ChargeCategory2 Speeding Seatbelt_ORV Seatbelt_MV Other Impaired Distracted Year ChargeCategory2 Speeding Seatbelt_ORV Seatbelt_MV Other Other	202: Offence Count 34 1 2 34 19 0 Coffence Count 34 4 1 2 2 34 1 2 34 34 34 34 34 34 34 34	% Change 750.0% 325.0% 72.7% % Change 750.0% 325.0%	202: Offence Count 32 1 1 87 20 0 Control 202: Offence Count 32 1 1 87	% Change -5.9% 0.0% -50.0% 155.9% 5.3% (TD) % Change -5.9% 0.0% -50.0% 155.9%	Offence Count 56	% Change 75.0% 0.0% 500.0% 28.7% -10.0% % Change 75.0% 0.0% 500.0% 28.7%
Year ChargeCategory2 Speeding Seatbelt_ORV Seatbelt_MV Other Impaired Distracted Year ChargeCategory2 Speeding Seatbelt_ORV Seatbelt_ORV Seatbelt_MV	202: Offence Count 34 1 2 34 19 0 Coffence Count 34 11 2	% Change 750.0% 325.0% 72.7% % Change 750.0%	2023 Offence Count 32 1 1 87 20 0 0 Offence Count 32 1	% Change -5.9% 0.0% -50.0% 155.9% 5.3% (TD) % Change -5.9% 0.0% -50.0%	Offence Count 56	% Change 75.0% 0.0% 500.0% 28.7% -10.0% % Change 75.0% 0.0% 500.0%

Location code(s): 4100 - NORTH BAY

Area(s): 4053 - Bonfield, 4057 - Chisholm, 4058 - East Ferris

Data source date:

21-0ct-2024

			January - De	cember			
Year	202	22	202	3	20	024	
Туре	Warnings	% Change	Warnings	% Change	Warnings	% Change	
Warnings	27	42.1%	87	222.2%	103	18.4%	
			YTD				
Year	202	22	202	3	20	024	
Туре	Warnings	% Change	Warnings	% Change	Warnings	% Change	
Warnings	27	42.1%	87	222.2%	103	18.4%	
″ype ● Warnin	ngs		January - Dec	cember			
	ngs		0 1				103
Type ● Warnin	ngs		0 1	cember 87			103
100	ngs		0 1				103
100	ngs		0 1				103
100	ngs 27		0 1				103
100			0 1				103

Detachment: 41 - NORTH BAY Location code(s): 4100 - NORTH BAY

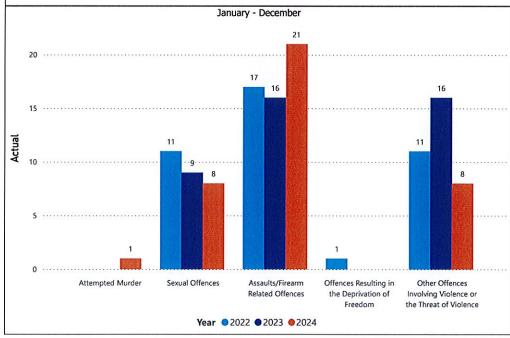
Area(s): 4053 - Bonfield, 4057 - Chisholm, 4058 - East Ferris

Data source date:

21-Oct-2024

Violent Crime						
	Janua	ary-December				
Year	2	022	7	2023		2024
ViolationGrp	Actual	% Change	Actual	% Change	Actual	% Change
Homicides	0		0	-	0	
Other Offences Causing Death	0		0		0	
Attempted Murder	0	-100.0%	0		1	
Sexual Offences	11	266.7%	9	-18.2%	8	-11.1%
Assaults/Firearm Related Offences	17	-29.2%	16	-5.9%	21	31.3%
Offences Resulting in the Deprivation of Freedom	1		0	-100.0%	0	
Robbery	0		0		0	
Other Offences Involving Violence or the Threat of Violence	11	-8.3%	16	45.5%	8	-50.0%
Offences in Relation to Sexual Services	0		0		0	
Total	40	0.0%	41	2.5%	38	-7.3%

		YTD				
Year	2	022		2023		2024
ViolationGrp	Actual	% Change	Actual	% Change	Actual	% Change
Homicides	0		0		0	
Other Offences Causing Death	0		0		0	
Attempted Murder	0	-100.0%	0		1	
Sexual Offences	11	266.7%	9	-18.2%	8	-11.1%
Assaults/Firearm Related Offences	17	-29.2%	16	-5.9%	21	31.3%
Offences Resulting in the Deprivation of Freedom	1		0	-100.0%	0	
Robbery	0		0		0	
Other Offences Involving Violence or the Threat of Violence	11	-8.3%	16	45.5%	8	-50.0%
Offences in Relation to Sexual Services	0		0		0	
Total	40	0.0%	41	2.5%	38	-7.3%



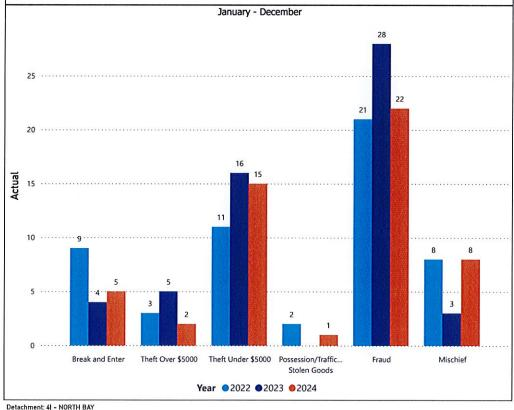
Detachment: 4I - NORTH BAY Location code(s): 4100 - NORTH BAY

Area(s): 4053 - Bonfield, 4057 - Chisholm, 4058 - East Ferris Data source date:

21-0ct-2024

		January -	December			
Year	20	022	2	023		2024
ViolationGrp	Actual	% Change	Actual	% Change	Actual	% Change
Arson	0		0		0	
Break and Enter	9	-43.8%	4	-55.6%	5	25.0%
Theft Over \$5000	3	-57.1%	5	66.7%	2	-60.0%
Theft Under \$5000	11	-54.2%	16	45.5%	15	-6.3%
Possession/Trafficking Stolen Goods	2	0.0%	0	-100.0%	1	
Fraud	21	-8.7%	28	33.3%	22	-21.4%
Mischief	8	-33.3%	3	-62.5%	8	166.7%
Total	54	-35.7%	56	3.7%	53	-5.4%

		Y	TD			
Year	2	022	7	2023		2024
ViolationGrp	Actual	% Change	Actual	% Change	Actual	% Change
Arson	0		0		0	
Break and Enter	9	-43.8%	4	-55.6%	5	25.0%
Theft Over \$5000	3	-57.1%	5	66.7%	2	-60.0%
Theft Under \$5000	11	-54.2%	16	45.5%	15	-6.3%
Possession/Trafficking Stolen Goods	2	0.0%	0	-100.0%	1	
Fraud	21	-8.7%	28	33.3%	22	-21.4%
Mischief	8	-33.3%	3	-62.5%	8	166.7%
Total	54	-35.7%	56	3.7%	53	-5.4%



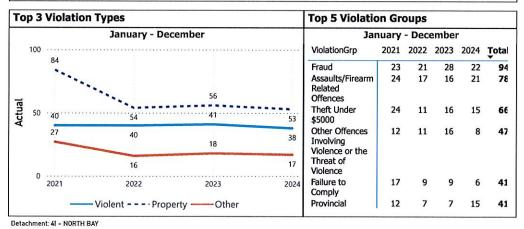
Detachment: 4I - NORTH BAY Location code(s): 4100 - NORTH BAY

Area(s): 4053 - Bonfield, 4057 - Chisholm, 4058 - East Ferris

Data source date:

21-Oct-2024

Year ViolationGrp Possession Trafficking Importation & Production Cannabis Possession Cannabis Distribution Cannabis Sale Cannabis Importation & Exportation Cannabis Production Other Cannabis Violations Total Year ViolationGrp Possession Trafficking Importation & Production	Actual 1 0 0 0 0 0 0 0 0 0 0 1 1	% Change 0.0% -100.0%100.0%66.7%	Actual 1 1 1 0 0 0 1 1 0 0 0 0 0 0 0 0 3 3	% Change 0.0%	Actual 0 0 0 0 0 0 0 0 0 0 0 0 0 0 0 0 0 0 0	2024 % Change -100.0% -100.0% -100.0%
Possession Trafficking Importation & Production Cannabis Possession Cannabis Distribution Cannabis Sale Cannabis Importation & Exportation Cannabis Production Other Cannabis Violations Total Year ViolationGrp Possession Irafficking	1 0 0 0 0 0 0	-100.0% -100.0% -100.0%	1 1 0 0 1 1 0 0 0	0.0% 	Actual 0 0 0 0 0 0 0 0 0 0 0 0 0 0 0 0 0 0 0	% Change -100.0% -100.0% -100.0%
Trafficking Importation & Production Cannabis Possession Cannabis Distribution Cannabis Sale Cannabis Importation & Exportation Cannabis Production Other Cannabis Violations Total Year ViolationGrp Possession Trafficking	0 0 0 0 0 0	-100.0% -100.0%	1 0 0 1 1 0 0	 	0 0 0 0 0 0	-100.0% -100.0%
Trafficking Importation & Production Cannabis Possession Cannabis Distribution Cannabis Sale Cannabis Importation & Exportation Cannabis Production Other Cannabis Violations Total Year ViolationGrp Possession Trafficking	0 0 0 0 0 0	-100.0% -100.0%	1 0 0 1 1 0 0	 	0 0 0 0 0 0	-100.0% -100.0%
Importation & Production Cannabis Possession Cannabis Distribution Cannabis Sale Cannabis Importation & Exportation Cannabis Production Other Cannabis Violations Total Year ViolationGrp Possession Trafficking	0 0 0 0 0	 -100.0%	0 0 1 0 0 0	 	0 0 0 0 0	 -100.0%
Cannabis Possession Cannabis Distribution Cannabis Sale Cannabis Importation & Exportation Cannabis Production Other Cannabis Violations Total Year ViolationGrp Possession Irrafficking	0 0 0 0 0	 -100.0% 	0 1 0 0 0	 	0 0 0 0	
Cannabis Distribution Cannabis Sale Cannabis Importation & Exportation Cannabis Production Other Cannabis Violations Total Year ViolationGrp Possession Irrafficking	0 0 0	 -100.0% 	1 0 0 0	 	0 0 0	
Cannabis Importation & Exportation Cannabis Production Other Cannabis Violations Total Year ViolationGrp Possession Trafficking	0 0 0	 -100.0% 	0 0 0		0 0	
Cannabis Production Other Cannabis Violations Total Year ViolationGrp Possession Trafficking	0	-100.0% 	0		0	
Cannabis Production Other Cannabis Violations Total Year ViolationGrp Possession Trafficking	0		0		0	-
Year ViolationGrp Possession Trafficking						
Year ViolationGrp Possession Trafficking	1	-66.7%	3			
ViolationGrp Possession Trafficking				200.0%	0	-100.0%
ViolationGrp Possession Trafficking		Y	TD			
ViolationGrp Possession Trafficking		2022		2023		2024
Trafficking	Actual	% Change	Actual	% Change	Actual	1
	1	0.0%	1	0.0%	0	-100.0%
	0	-100.0%	1		0	
importation & Production	0		0		0	
Cannabis Possession	0		0		0	
Cannabis Distribution	0		1		0	-100.0%
Cannabis Sale	0		0		0	
Cannabis Importation & Exportation	0		0		0	
Cannabis Production	0	-100.0%	0		0	
Other Cannabis Violations	0		0		0	
Total	1	-66.7%	3	200.0%	0	-100.0%
		January -	Decembe	er		
1	1		1			1
0 Possession	1	Tı	rafficking		Canna	abis Distributi



Location code(s): 4100 - NORTH BAY

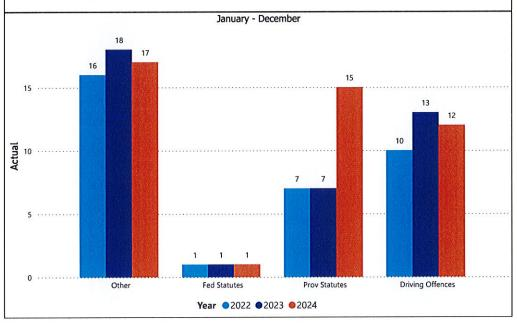
Area(s): 4053 - Bonfield, 4057 - Chisholm, 4058 - East Ferris

Data source date:

21-Oct-2024

January - December									
Year	7	2022	7	2023		2024			
Violation_rollup	Actual	% Change	Actual	% Change	Actual	% Change			
Other	16	-40.7%	18	12.5%	17	-5.6%			
Fed Statutes	1	0.0%	1	0.0%	1	0.0%			
Prov Statutes	7	-41.7%	7	0.0%	15	114.3%			
Driving Offences	10	-23.1%	13	30.0%	12	-7.7%			
Total	34	-35.8%	39	14.7%	45	15.4%			

				YTD		
Year	1 2	2022		2023		2024
Violation_rollup	Actual	% Change	Actual	% Change	Actual	% Change
Other	16	-40.7%	18	12.5%	17	-5.6%
Fed Statutes	1	0.0%	1	0.0%	1	0.0%
Prov Statutes	7	-41.7%	7	0.0%	15	114.3%
Driving Offences	10	-23.1%	13	30.0%	12	-7.7%
Total	34	-35.8%	39	14.7%	45	15.4%



Detachment: 4I - NORTH BAY

Location code(s): 4100 - NORTH BAY

Area(s): 4053 - Bonfield, 4057 - Chisholm, 4058 - East Ferris

Data source date:

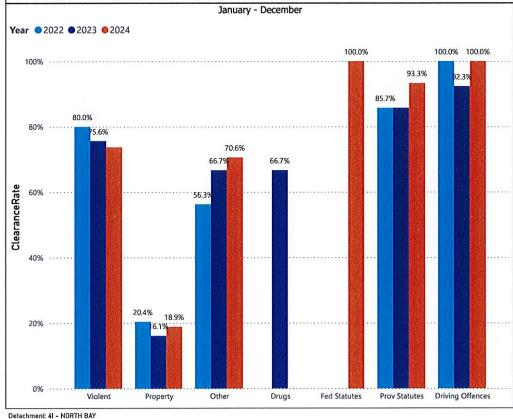
21-Oct-2024

10/25/24, 12:25 PM Power BI

OPP Detachment Board Report Records Management System January - December 2024

Clearance Rate									
January - December									
Year 2022		022	20	023	2	2024			
	%	% Change	%	% Change	%	% Change			
Violent	80.0%	14.3%	75.6%	-5.5%	73.7%	-2.5%			
Property	20.4%	55.6%	16.1%	-21.1%	18.9%	17.4%			
Other	56.3%	-27.7%	66.7%	18.5%	70.6%	5.9%			
Drugs	0.0%	-100.0%	66.7%			-100.0%			
Fed Statutes	0.0%		0.0%		100.0%				
Prov Statutes	85.7%	-14.3%	85.7%	0.0%	93.3%	8.9%			
Driving Offences	100.0%	8.3%	92.3%	-7.7%	100.0%	8.3%			

	YTD								
Year	2	022	20	023	2	024			
Violation_rollup	%	% Change	%	% Change	%	% Change			
Violent	80.0%	14.3%	75.6%	-5.5%	73.7%	-2.5%			
Property	20.4%	55.6%	16.1%	-21.1%	18.9%	17.4%			
Other	56.3%	-27.7%	66.7%	18.5%	70.6%	5.9%			
Drugs	0.0%	-100.0%	66.7%			-100.0%			
Fed Statutes	0.0%		0.0%		100.0%				
Prov Statutes	85.7%	-14.3%	85.7%	0.0%	93.3%	8.9%			
Driving Offences	100.0%	8.3%	92.3%	-7.7%	100.0%	8.3%			



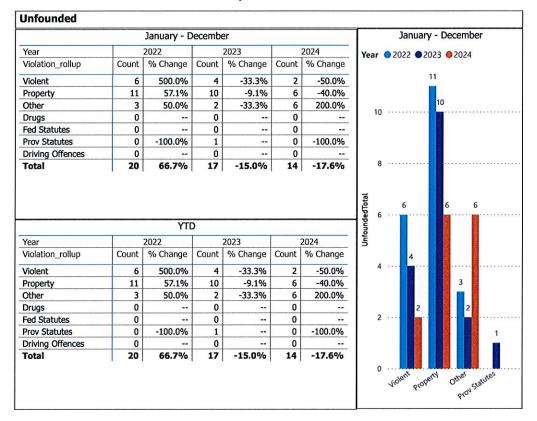
Detachment: 4I - NORTH BAY

Location code(s): 4100 - NORTH BAY

Area(s): 4053 - Bonfield, 4057 - Chisholm, 4058 - East Ferris

Data source date:

21-Oct-2024



Detachment: 41 - NORTH BAY Location code(s): 4100 - NORTH BAY

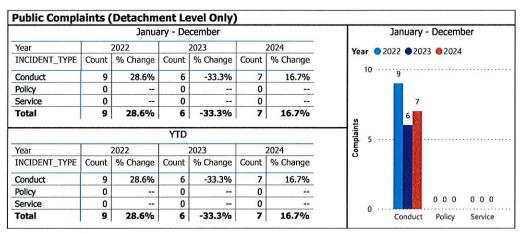
Area(s): 4053 - Bonfield, 4057 - Chisholm, 4058 - East Ferris

Data source date:

10-May-2024

10/25/24, 12:51 PM Power BI

OPP Detachment Board Report Records Management System January - December 2024

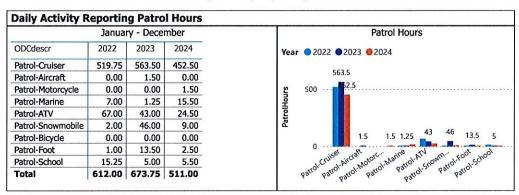


Data source: RMS Data Feed

Ontario Provincial Police, Professional Standards Bureau Commander Reports - File Manager System

Data source date: 21-Oct-2024

Daily Activity Reporting

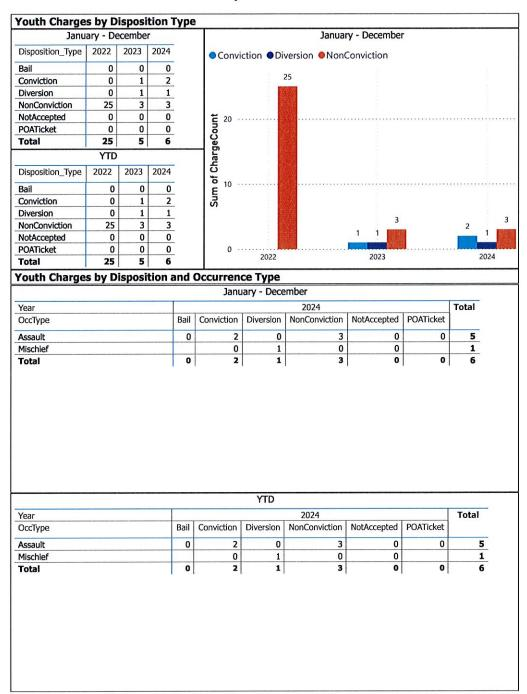


Data source (Daily Activity Reporting System) date:

21-Oct-2024

Detachment: 4I - NORTH BAY Location code(s): 4100 - NORTH BAY

Data source date: 21-Oct-2024

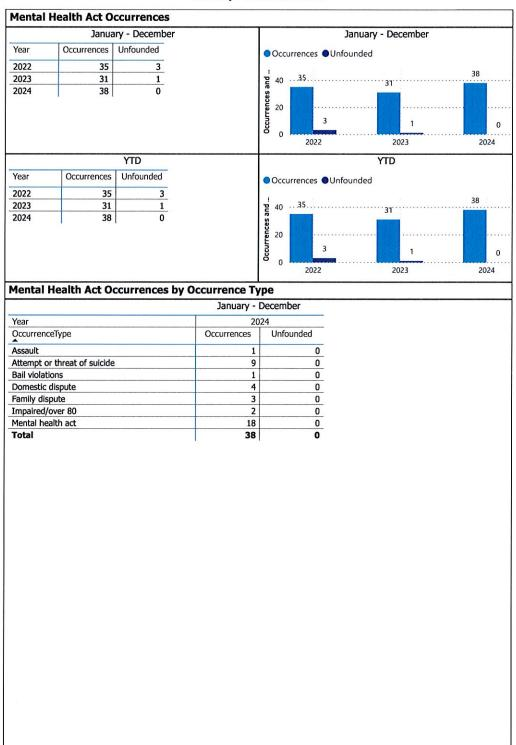


The tables and chart on this page present summarized youth charges by disposition and occurrence type that have been recorded in the OPP Niche RMS application. Of note... the Niche data sourced for this report page only lists youth charges that have had a disposition type entered against them. Therefore, please be aware that the counts of youth charges entries on this report page are under stating the potential sum of youth charges that are in OPP Niche RMS.

Detachment: 41 - NORTH BAY Location code(s): 4100 - NORTH BAY

Area(s): 4053 - Bonfield, 4057 - Chisholm, 4058 - East Ferris Data source date:

21-Oct-2024



Detachment: 4I - NORTH BAY Location code(s): 4100 - NORTH BAY

Area(s): 4053 - Bonfield, 4057 - Chisholm, 4058 - East Ferris

Data source date:

21-Oct-2024

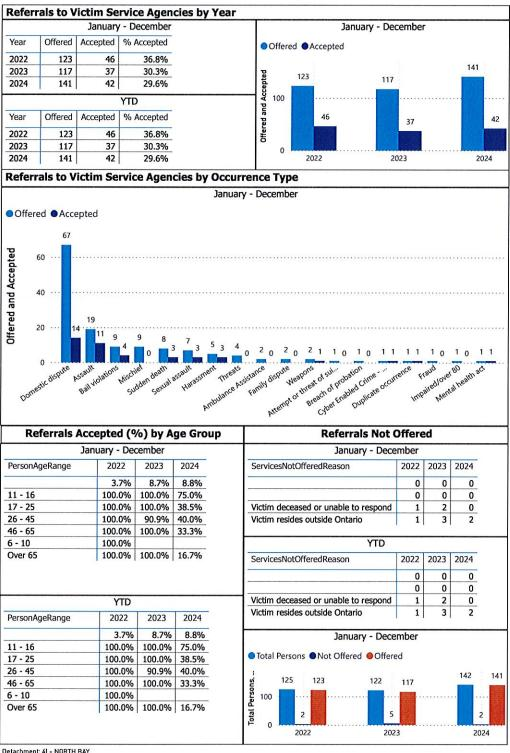
Janua	ry - Decem	ber			YTD				
Fatal	2022	2023	2024	Fatal	2022	2023	2024		
─ Fatal	0	0	0	☐ Fatal	0	0	0		
non-opioid overdose	0	0	0	non-opioid overdose	0	0	0		
opioid overdose	0	0	0	opioid overdose	0	0	0		
☐ non-Fatal	0	0	0	□ non-Fatal	0	0	0		
non-opioid overdose	0	0	0	non-opioid overdose	0	0	0		
opioid overdose	0	0	0	opioid overdose	0	0	0		
Total	0	0	0	Total	0	0	0		
Fatal Overdose Occurrences				Non-Fatal Overdose Occurrences					
January - December				Januar	January - December				
non-opioid overdose	opioid ove	erdose		onon-opioid overdose	opioid ove	erdose			
1.0	120			1.0					
1.0				1.0					
				8					
S				v _o					
Security				nces					
rences				rences					
S 0.5				contrained of the contrained o					
0.5				occurrences 0.5			11 × 11 × 11 × 11 × 11 × 11 × 11 × 11		
0.5		00 x 0 x 0 x 0 x 0 x 0 x 0 x 0 x 0 x 0		ODoccurrences 0.5					
0.5				ODoccurrences 0.5			******		
0.5				ODoccurrences 0.5					
0.55				ODoccurrences			100 F		
0.500000000000000000000000000000000000				ODoccurrences 0.5					
				ODoccurrences 0.5					
0.0	2023		2024	0.0 O.0 O.0 O.0 O.0 O.0 O.0 O.0 O.0 O.0	2023				

Detachment: 41 - NORTH BAY Location code(s): 4100 - NORTH BAY

Area(s): 4053 - Bonfield, 4057 - Chisholm, 4058 - East Ferris

Data source date:

21-Oct-2024



Detachment: 41 - NORTH BAY

Location code(s): 4100 - NORTH BAY

Area(s): 4053 - Bonfield, 4057 - Chisholm, 4058 - East Ferris

Data source date:

21-Oct-2024